


Noncollinear Antiferromagnetic Spintronics

Published as part of the Virtual Special Issue “Beihang University at 70”

Hongyu Chen, Peixin Qin, Han Yan, Zexin Feng, Xiaorong Zhou, Xiaoning Wang, Ziang Meng, Li Liu, and Zhiqi Liu* 

School of Materials Science and Engineering, Beihang University, Beijing 100191, China

* Corresponding author, E-mail: zhiqi@buaa.edu.cn

Abstract

Antiferromagnetic spintronics is one of the leading candidates for next-generation electronics. Among abundant antiferromagnets, noncollinear antiferromagnets are promising for achieving practical applications due to coexisting ferromagnetic and antiferromagnetic merits. In this perspective, we briefly review the recent progress in the emerging noncollinear antiferromagnetic spintronics from fundamental physics to device applications. Current challenges and future research directions for this field are also discussed.

Key words: Noncollinear antiferromagnet; Spintronics; Anomalous Hall effect; Spin Hall effect; Spin-orbit torque; Magnetoresistance

Citation: Hongyu Chen, Peixin Qin, Han Yan, Zexin Feng, Xiaorong Zhou, et al. Noncollinear Antiferromagnetic Spintronics. *Materials Lab* 2022, 1, 220032. DOI: [10.54227/mlab.20220032](https://doi.org/10.54227/mlab.20220032)

Spintronics,^[1–3] which focuses on the physics and exploitation of the intrinsic spin of electrons in addition to the charge, has revolutionized information technologies and holds the potential for “more-than-Moore” electronics.^[4] For the past decades, spintronics has been dominated by ferromagnets where the magnetic order permits spontaneous magnetization. In contrast, antiferromagnets, in which no net moment exists due to fully compensated magnetic structures, have been playing an auxiliary role in spintronic devices until recently. In 2016, the breakthrough demonstration of a room-temperature antiferromagnetic CuMnAs-based memory^[5] reveals that antiferromagnets can act as the core of spintronic devices as well. Moreover, compared to ferromagnets, antiferromagnets are endowed with vanishing stray fields and faster spin dynamics, which can enable higher packing densities and superior response frequencies of up to terahertz (THz) for information devices, respectively.^[6–8] Therefore, antiferromagnetic spintronics has been regarded as one of the leading candidates for next-generation electronics and has attracted surges of interest.^[9,10]

Hitherto, two categories of antiferromagnets have been found promising for realizing antiferromagnet-centered spintronic devices. The first kind includes certain collinear antiferromagnets with locally broken inversion symmetry that permits Néel spin-orbit torques to rotate the Néel vectors,^[11] such as tetragonal CuMnAs^[5,12] and Mn₂Au.^[13,14] The second class comprises some coplanar noncollinear antiferromagnets, i.e., antiferromagnets with coplanar noncollinear magnetic structures, such as hexagonal D0₁₉-type Mn₃X (X = Sn, Ge, Ga),^[15–17] cubic Mn₃X (X = Ir, Pt, Rh),^[18–20] and antiperovskite Mn₃AN (A = Ga, Sn, Ni).^[21–23] Owing to the special non-

collinear antiferromagnetic order and the resultant unique symmetry, these materials not only inherit most inherent merits of antiferromagnets, but also resemble ferromagnets in many aspects, which makes them both intriguing in physics and viable for application. In this perspective, we briefly review the recent progress in the emerging noncollinear antiferromagnet-based spintronics, which we term as “noncollinear antiferromagnetic spintronics” and illustrate in Fig. 1, from fundamental physics to device applications. In addition, existing challenges are outlined and possible future research directions are envisioned.

Basically, the presence of the long-range triangular antiferromagnetic order (the center of Fig. 1) breaks the macroscopic time-reversal symmetry, which is typically broken in ferromagnets, of noncollinear antiferromagnets. Accordingly, this, together with spin-orbit coupling (SOC), gives rise to non-vanishing *k*-space Berry curvature and a consequent large anomalous Hall effect (AHE), as is the case with ferromagnets.^[24] The AHE in noncollinear antiferromagnets was theoretically predicted in 2014^[25,26] and soon experimentally verified in Mn₃Sn in 2015 (Fig. 2).^[27] Despite the negligibly small magnetic moment of a few mμ_B per Mn due to spin canting,^[28] the anomalous Hall conductivity of bulk single-crystal Mn₃Sn reaches ~20 Ω⁻¹ cm⁻¹ at room temperature, comparable to those of certain ferromagnetic metals.^[29] Such a discovery conflicts the conventional wisdom that the AHE is proportional to magnetization, and further corroborates the topological nature of the intrinsic AHE—Berry curvature.^[24] Up to now, the AHE has been experimentally found in most of the aforementioned noncollinear antiferromagnets.^[30–41] In addition, the thermal counterpart of the AHE, i.e., the anomalous

Received 28 April 2022; Accepted 17 July 2022; Published online

© 2022 The Author(s). *Materials Lab* published by Lab Academic Press

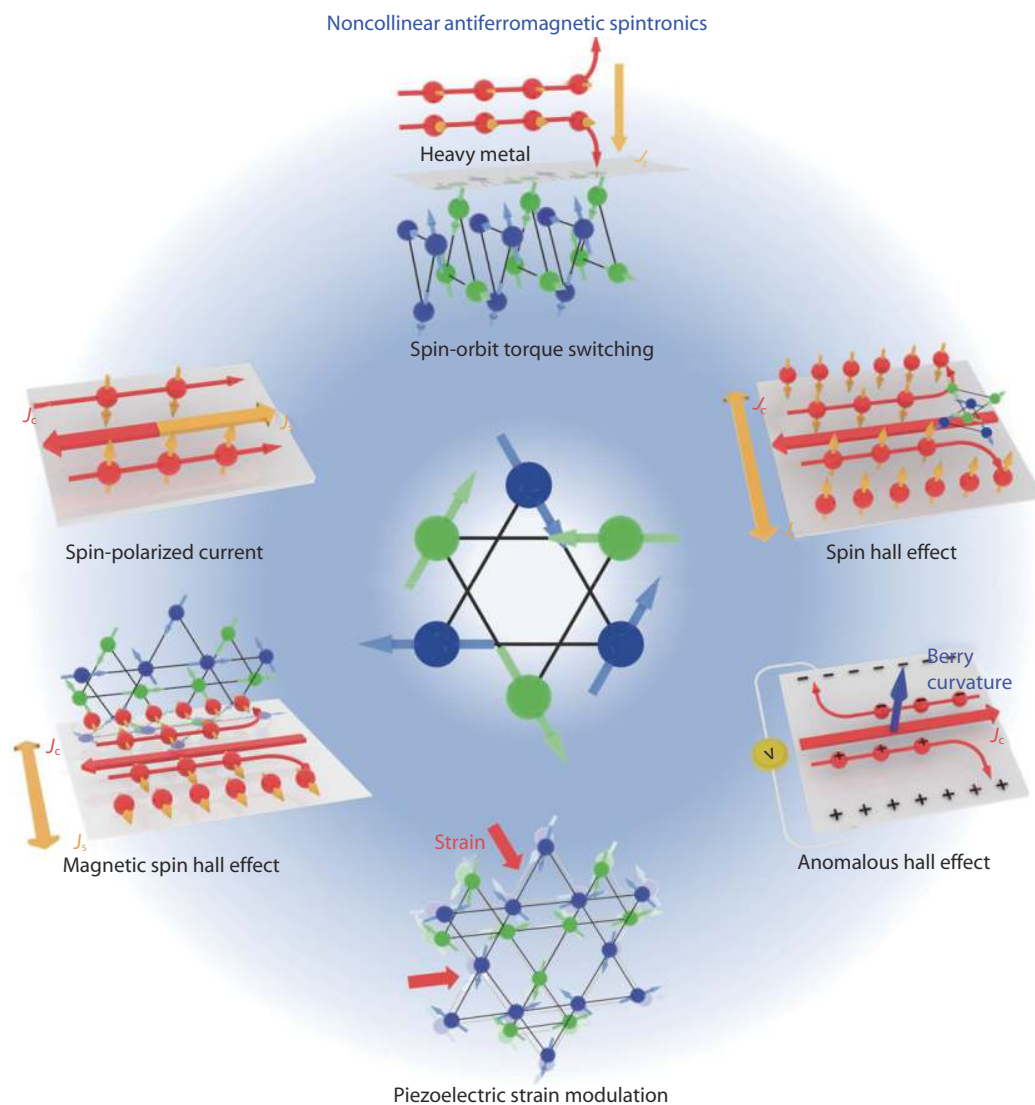


Fig. 1 Conceptual schematics for some major exotic physical phenomena and spin manipulation methods relevant to noncollinear antiferromagnetic spintronics.

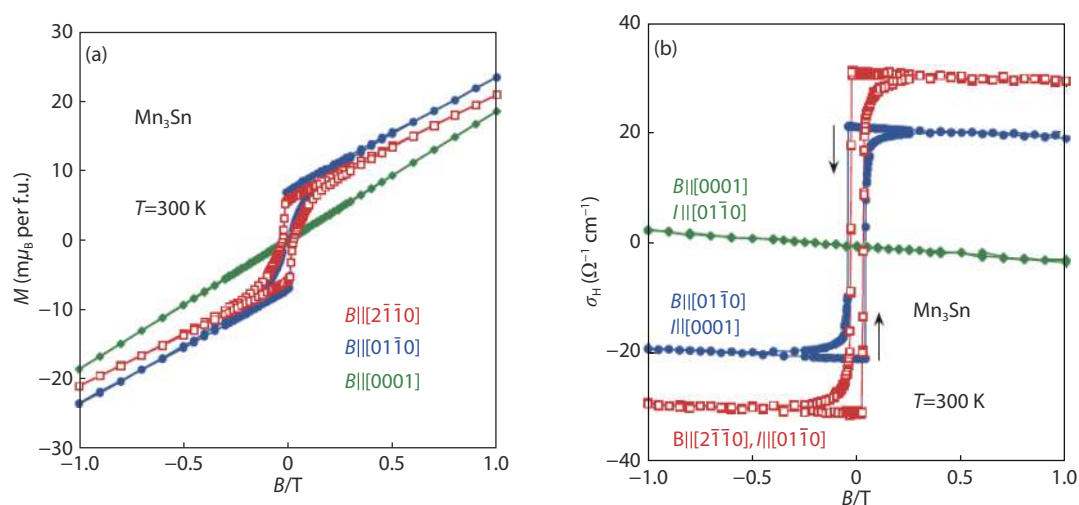


Fig. 2 (a) The magnetization (M) curves and (b) the Hall conductivity (σ_H) versus the applied field (B) at 300 K of Mn_3Sn measured in $B \parallel [2\bar{1}\bar{1}0]$, $[01\bar{1}0]$ and $[0001]$.^[27] Copyright 2015, Springer Nature.

Nernst effect, has been observed in the meantime.^[42–45]

Based on the same symmetry consideration, spin-polarized currents, another inherent attribute of ferromagnets, are expected to exist in noncollinear antiferromagnets as well. The prediction of the spin-polarized currents in noncollinear antiferromagnets was made by Železný *et al.* in 2017.^[46] It was theoretically found that the spin polarization of the electrical currents in Mn_3X compounds could be comparable to that of ferromagnets even in the absence of SOC. Furthermore, distinct from ferromagnets, the spin texture near the Fermi level induced by the triangular magnetic structures can result in both longitudinal spin-polarized currents and transverse net spin currents upon applying electric fields. It should be emphasized that such an effect is fundamentally different from the ordinary spin Hall effect (SHE) originating from SOC,^[47] for the former is odd under time reversal (T), while the latter is even under T . Recently, similar results have been obtained for

Mn_3AN .^[48]

Although little experimental evidence for the predicted longitudinal spin-polarized currents has been put forward up to now, they indeed suggest a feasible antiferromagnetic version of the building blocks of conventional spintronics, such as spin-transfer torques (STTs), the giant magnetoresistance (GMR) effect, and the tunneling magnetoresistance (TMR) effect. Very recently, these phenomena have been theoretically studied in detail,^[49,50] which we will introduce later.

On the other hand, the T -odd transverse spin currents could be responsible for the recently discovered magnetic spin Hall effect (MSHE).^[51] For the MSHE of Mn_3Sn , it was found that the polarization of the accumulated spins at bulk surfaces due to applied electrical currents changes its sign after reversing the triangularly ordered moments via magnetic fields (Fig. 3). It is interesting to notice that such an abnor-

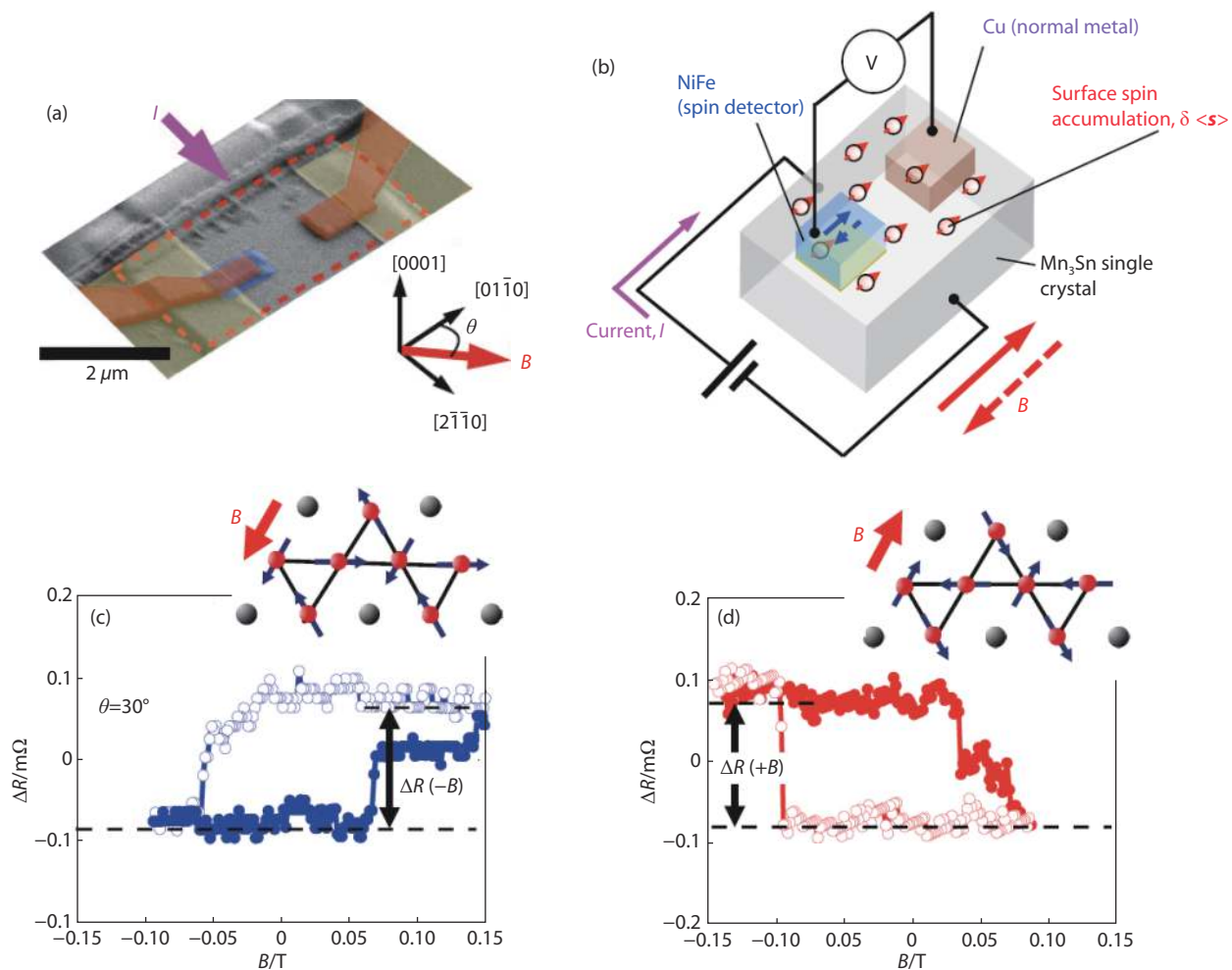


Fig. 3 (a) Scanning electron microscope image of the spin-accumulation device. The red dashed line denotes the Mn_3Sn single crystal while the blue square is the ferromagnetic NiFe electrode. The non-magnetic Cu leads are indicated by the brown areas. (b) Schematic of the measurement geometry. The electrical current (I) was applied along [2110] while the external magnetic field (B) was applied within the basal plane of the device and the field angle θ was measured from [0110]. When the spin accumulation generated by the injected I at Mn_3Sn surfaces has a component parallel to the NiFe magnetization, the electrochemical potential across the $\text{Mn}_3\text{Sn}/\text{NiFe}$ interface is supposed to be changed and a voltage between the NiFe and Cu electrodes will be induced. (c,d) Resistance (ΔR) measured between the NiFe and Cu electrodes versus B at room temperature. The Mn_3Sn had been magnetically saturated by a large B of -0.75 T and $+0.75$ T before the measurement in (c) and (d), respectively. The insets show the corresponding magnetic order of Mn_3Sn ; blue arrows represent Mn sublattice moments.^[51] Copyright 2019, Springer Nature.

mal effect phenomenally resembles the T -odd transverse spin currents proposed by Železný *et al.*^[46] Regarding the intrinsic difference between the T -even ordinary SHE originating from SOC and the novel T -odd magnetic SHE, it was proposed that the T -odd MSHE is yielded by the linear response of inter-band spin density to an external electric field while the T -even ordinary SHE comes from the linear response of intra-band spin density to an external electric field.^[51] As a result, the MSHE was predicted to exist in all single-crystal magnetic material systems with time-reversal-symmetry breaking. In addition, a recent study has ascribed the MSHE to the T -odd spin currents and provides a more intuitive interpretation with regard to the spin current vorticity in the Fermi sea.^[52]

Despite the inexplicit underlying physics, the MSHE indicates a simple way to controlling the polarization of spin currents and thus the spin-orbit torques (SOTs) generated by noncollinear antiferromagnets—rotating external magnetic fields. This could be favorable for antiferromagnetic spintronics. Moreover, the accumulated spins in the MSHE have been shown to exhibit out-of-plane polarization, which can enable the energy-efficient field-free magnetization switching of perpendicularly magnetized ferromagnetic layers.^[53,54]

Apart from the ferromagnet-like aspects, the merits of antiferromagnets, such as the negligibly weak magnetic moments,^[27,31] and the ability to serve as the pinning layer in magnetic junctions,^[55–57] are gifted to noncollinear antiferromagnets as well. Particularly, they also possess the ultrafast spin dynamics due to antiferromagnetic exchange interactions that is favorable for high-speed data-possessing applications. This has been corroborated by the time-resolved cluster magnetic octupole oscillation of Mn_3Sn .^[58] Notably, it was deduced that the effective damping of octupole dynamics can support an octupole switching timescale of less than 10 ps.

Additionally, the special magnetic order also endows noncollinear antiferromagnets with certain unique characteristics that are uncommon in general ferromagnets or antiferromagnets, such as the existence of the T -even SHE without SOC.^[59] It has been shown that the special symmetry of noncollinear antiferromagnets can lead to large anisotropic spin Hall conductivity where the role of SOC could be completely replaced by the triangular magnetic structures, *i.e.*, the T -even SHE could survive in the absence of SOC.^[60] Moreover, a recent study has revealed that SOC could even reduce the SHE.^[61] The measured spin Hall angle of some Mn_3X alloys can be comparable or even larger than Pt.^[45,62–65]

More importantly, detailed analyses have revealed that the spin polarization in the SHE (as well as the Rashba-Edelstein effect) is not always orthogonal to the generated spin currents in noncollinear antiferromagnets due to their lowered symmetry by the triangular magnetic order.^[62,66,67] Specifically, laterally broken magnetic mirror symmetry could give rise to out-of-plane spin polarization.^[68–70] Recently, a more intuitive interpretation has been proposed based on the cluster magnetic octupole theory.^[70] Notably, the geometry of such a phenomenon is exactly the same as the MSHE and thus it can be hard to distinguish them in practice. Perhaps a comparison of the (M)SHE before and after rotating the magnetic order could help. Nevertheless, regardless of the explicit physical origin, the out-of-plane spin polarization can lead to abnormal SOTs, as is the case with the MSHE. The field-free

switching of perpendicularly magnetized ferromagnetic layers by the SOTs generated by noncollinear antiferromagnets has been experimentally demonstrated.^[67,70]

As has been discussed above, most of the studies on noncollinear antiferromagnetic spintronics have been dedicated to fundamental physics up to now, indicating that this field is still at its infancy. In addition, it should be mentioned that some interesting phenomena, such as various magneto-optical effects,^[36,71–75] which seem not straightforwardly relevant to spintronics are not covered in this Perspective. We guide interested readers to the references listed above. In the following paragraphs, we would like to introduce some recent progress that is beneficial for practical applications.

The basis to build spintronic devices lies in the effective control of magnetic spins. For ferromagnets, this can be readily achieved by magnetic fields or spin torques. However, such tactics are not amenable to simple collinear antiferromagnets due to fully compensated magnetic moments (except for the spin-flip and spin-flop transition under extremely large fields). On the other hand, thanks to the special magnetic order and the spin canting^[28,76], one can manipulate the spins of noncollinear antiferromagnets in the same way as ferromagnets.^[77] Indeed, the sign reversal of the AHE after reversing magnetic fields straightforwardly reveals the change of the magnetic order of noncollinear antiferromagnets. Nevertheless, generating magnetic fields via current coils is rather energy consuming and cannot support modern device applications.

In 2020, Tsai *et al.*^[78] discovered that the triangular magnetic order of Mn_3Sn can be manipulated by SOTs with a small in-plane field of ~ 0.1 T at room temperature (Fig. 4). Specifically, for Mn_3Sn /heavy metal stacks, the applied longitudinal electrical currents can generate spin currents in the heavy metal, which are subsequently injected into the Mn_3Sn layer and exert spin torques on the sublattice moments. When the applied longitudinal current density exceeds a critical value of 10^{10} – 10^{11} A m⁻², the Hall voltage of Mn_3Sn reverses its sign due to the rotation of the Weyl nodes resulted from the switched cluster-octupole polarization. In addition, the sign change of the AHE is determined by both the polarity of longitudinal currents and in-plane fields and the spin Hall angle of the heavy metal, completely analogous to the SOT switching scenario for ferromagnets.^[79] Furthermore, the critical current density can be reduced to $\sim 10^7$ A m⁻² for an epitaxial sample,^[80] a value comparable to those of ferromagnetic SOT devices.^[79] Very recently, the SOT-induced octupole switching has been verified by the nitrogen-vacancy center technique that is able to qualitatively measure the local stray fields of Mn_3Sn at a sub-micrometer length scale.^[81] In addition, similar switching signatures have been reported for Mn_3Ir and Mn_3GaN .^[82–84] Although these discoveries are indeed exciting breakthroughs for noncollinear antiferromagnetic spintronics, the energy cost in the switching process is relatively high due to unavoidable Joule heating, which is an intrinsic shortage of spin torques.

A more energy-efficient method to manipulate noncollinear antiferromagnetic spins is to utilize electric-field-generated strain.^[6–8,85–88] Via constructing multiferroic heterostructures composed of noncollinear antiferromagnet/ferroelectric bilayer, the triangular magnetic order can be affected by

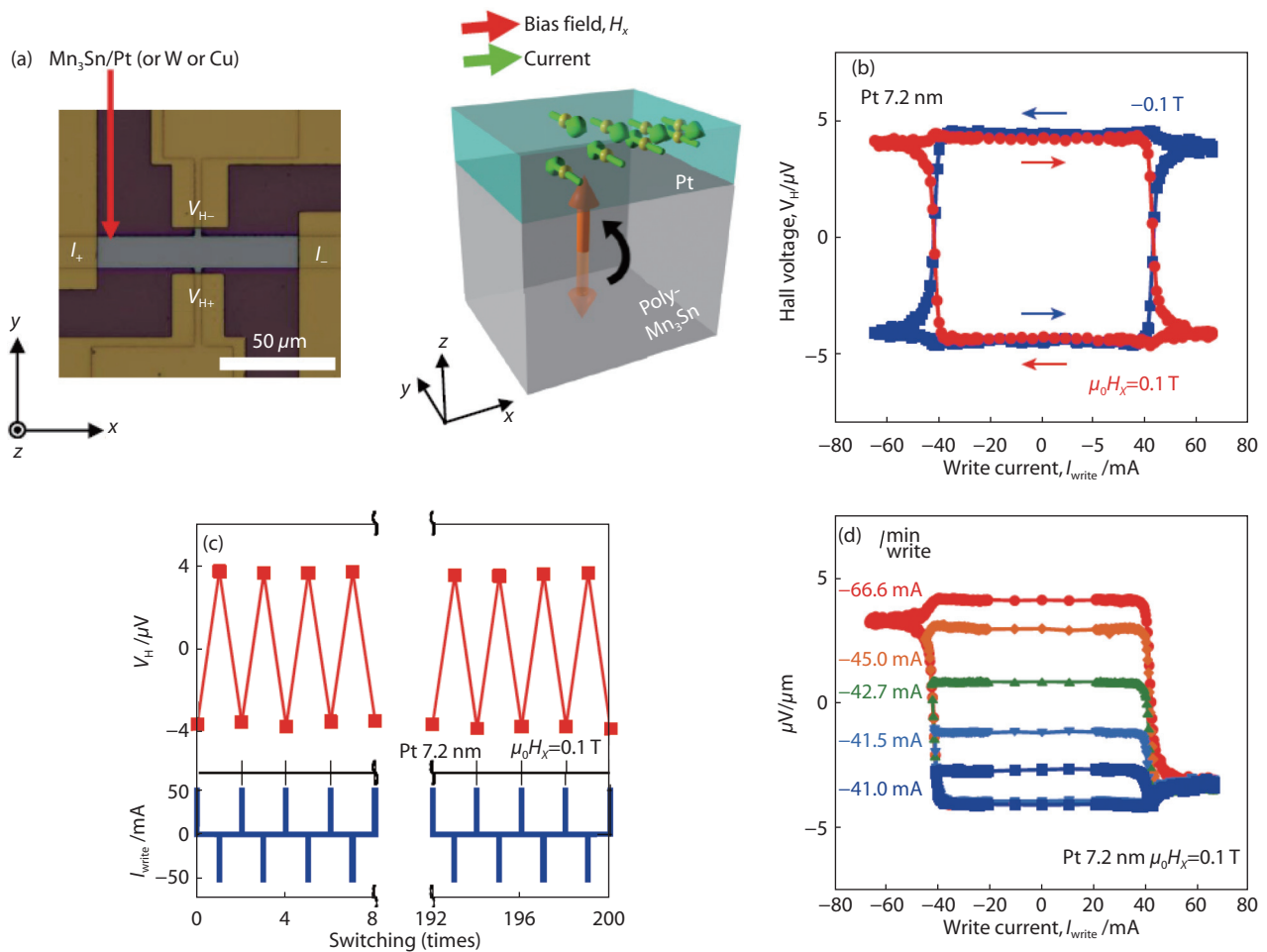


Fig. 4 (a) The optical photo of the Mn₃Sn/nonmagnetic layer (Pt, W, or Cu) devices (left) and the schematic of spin-orbit-torque (SOT) switching (right). Write and read currents and the magnetic bias field ($\mu_0 H_x$) are applied along the x direction. The spin-polarized currents along the z direction (green arrows on yellow spheres) in Pt generated by the write current can exert SOTs on the cluster magnetic octupole (orange arrow) of Mn₃Sn and result in the switching of the polarization axis. (b) Hall voltage (V_H) versus write currents (I_{write}) for a Mn₃Sn/Pt (7.2 nm) device under $\mu_0 H_x = \pm 0.1$ T. (c) V_H (top) and I_{write} (bottom) for the same device measured at room temperature and under $\mu_0 H_x = 0.1$ T. V_H measured by a read current of 0.2 mA changes its sign depending on the polarity of the I_{write} pulse with a duration of ~ 100 ms. The switching of V_H is performed for 200 times. (d) I_{write} -dependent μV for the same device measured at room temperature under $\mu_0 H_x = 0.1$ T. The magnitude of the switching of μV is affected by the minimum write current ($I_{\text{write}}^{\text{min}}$).^[78] Copyright 2020, Springer Nature.

the piezoelectric strain of the ferroelectric layer upon applying moderate electric fields, which can manifest as a variation in the AHE or magnetization loops. The core of such a tactic lies in the effective tuning of the competition between magnetoelastic energy and other magnetic anisotropy energy. Electric-field manipulation of noncollinear antiferromagnets has been demonstrated in Mn₃X^[55–57,89,90] and Mn₃AN.^[91–93]

Nevertheless, even though one takes no account of the energy cost, the switching timescales of the above two methods are limited to ~ 100 ps as they both rely on electric circuits.^[94] In order to take full advantage of the ultrafast antiferromagnetic spin dynamics, *i.e.*, achieving a switching timescale on the order of ps, optical methods such as femtosecond laser pulses or the THz electric fields generated by femtosecond laser pulses could be employed, as is the case with ferrimagnets and collinear antiferromagnets.^[95–106] Recently, a phased achievement has been made that the magnetic order of Mn₃Sn thin films was found to be affected by high-power laser via the laser-generated heat in conjunction with

weak magnetic fields, and the change in magnetic structure was evidenced by scanning thermal gradient microscopy, a method that utilizes the anomalous Nernst effect to image the magnetic domain.^[107] However, the ultra-fast all-optical domain switching of noncollinear antiferromagnets remains unexplored.

Apart from the effective control of magnetic order that permits write-in, significant changes in physical responses induced by the variation of spins that allows reliable readout is another vital prerequisite for spintronic devices. There are two basic strategies to achieve large readout signals for noncollinear antiferromagnetic spintronic devices: utilizing the large AHE, or employing the antiferromagnetic magnetoresistance (MR) effects, including the anisotropic magnetoresistance (AMR), GMR, and TMR.

Currently, the sign-tunable AHE readout has been realized in the SOT devices (Fig. 4c).^[78,84,108] Also, multistate memristor-like behavior that is favorable for neuromorphic spintronics has been discovered (Fig. 4d).^[78] However, more efforts are

needed to further enlarge the absolute change of the Hall voltage since the largest variation value obtained with a moderate current density is only several mV up to now.^[108] Possible routes include improving sample quality and enhancing SOT efficiency. In addition, the AHE can also be effectively tuned or optimized by strain (pressure)^[32,55–57,89,91–93,109,110] or chemical potential.^[111]

On the other hand, a typical AMR ratio for an antiferromagnetic metal is only $\sim 0.1\%$ at room temperature,^[5,112] which is far from application and also holds for noncollinear antiferromagnets.^[57] Although the MR ratio can be enhanced to $\sim 10\%$ via the anisotropic TMR effect of a $\text{Mn}_3\text{Ga}/\text{MgO}/\text{Pt}$ tunneling junction,^[56] it remains much smaller than the ferromagnetic TMR ratio of more than 200%.^[113] Very recently, noncollinear antiferromagnetic GMR junctions composed of a nonmagnetic conducting layer sandwiched by two identical noncollinear antiferromagnetic layers have been proposed.^[49] It was shown that the STTs in such junctions can enable a deterministic switching on a picosecond timescale. Moreover, the GMR ratio could be even larger than that for ferromagnets and is insensitive to disorder, which is favorable for laboratory demonstration.

Aside from GMR junctions, the noncollinear antiferromagnetic TMR effect,^[46,48] a concept that was put forward years ago, might be another promising route. Very recently, noncol-

linear antiferromagnetic TMR junctions, *i.e.*, an insulating tunneling barrier sandwiched by two identical noncollinear antiferromagnetic electrodes, have been theoretically studied in detail.^[50] It was found that the spin polarization of the Fermi surfaces of noncollinear antiferromagnets are related to the direction of the Néel vector, which enables a TMR effect similar to the conventional ferromagnet-based junctions. Furthermore, depending on the relative orientation of the Néel vectors of the antiferromagnetic layers, four nonvolatile resistance states can be obtained and the highest TMR ratio reaches $\sim 300\%$ for a Mn_3Sn -based junction with a vacuum barrier. Such exciting results are imperatively awaiting their experimental demonstration.

Apart from conventional spintronic devices, noncollinear antiferromagnets are also candidate materials for THz technologies. For example, it has been shown that Mn_3Sn and Mn_3Ir can be utilized to construct THz emitters.^[114,115] In addition, the large AHE signals have been shown to survive at a THz frequency at room temperature, which is beneficial for THz information reading (Fig. 5).^[116] Moreover, exploiting the ultrafast spin dynamics, noncollinear antiferromagnet-based THz oscillators have been proposed, which have potential applications in THz sensing, imaging, and neuromorphic computing.^[117]

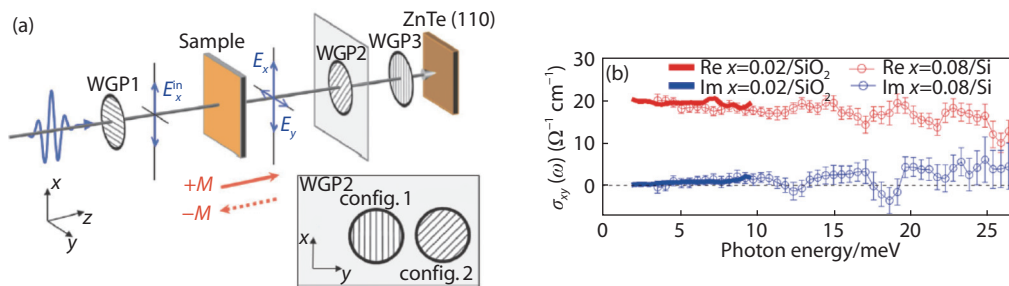


Fig. 5 (a) The schematic of the polarization-resolved measurement setup. WGP denotes the wire-grid polarizer. (b) The real- and imaginary-part of the Hall conductivity (σ_{xy}) spectra for $\text{Mn}_{3+x}\text{Sn}_{1-x}$ films. The solid curves display the low-frequency THz-time-domain spectroscopy for $x = 0.02$ on a SiO_2 substrate while the open circles show the broadband spectrum for $x = 0.08$ on a Si substrate. Reproduced under terms of the CC-BY license.^[116] Copyright 2020, Springer Nature.

In summary, the coexisting ferromagnetic and antiferromagnetic merits in noncollinear antiferromagnets have made them both intriguing in physics and promising for spintronic device applications. Consequently, noncollinear antiferromagnetic spintronics could soon become the center of focus for next-generation ultrafast and high-density information technologies. Moreover, for a more general perspective on noncollinear spintronics beyond antiferromagnets, a comprehensive review is available.^[118]

Note added. After finishing this work, we realize that the perpendicular full electrical switching of the chiral antiferromagnetic order of Mn_3Sn has been achieved.^[119] In addition, strain-tunable spin wave^[120] and oscillating-magnetic-field-tunable AHE^[121] that is important for ultrafast optical pulse modulation have been theoretically revealed for noncollinear antiferromagnets Mn_3X .

Acknowledgments

Z.L. acknowledges financial support from the National Nat-

ural Science Foundation of China (No. 52121001).

Conflict of interest

The authors declare no conflict of interest.

Author contributions

H. Chen and Z. Liu conceived the project. H. Chen wrote the manuscript with the help of P. Qin, H. Yan, Z. Feng, X. Zhou, X. Wang, Z. Meng, and L. Liu and the modification from Z. Liu. All authors approved the final version.

REFERENCES

1. I. Žutić, J. Fabian, and S. Das Sarma, *Rev. Mod. Phys.*, 2004, 76, 323
2. C. Chappert, A. Fert, and F. N. Van Dau, *Nat. Mater.*, 2007, 6, 813
3. S. D. Bader, and S. S. P. Parkin, *Annu. Rev. Condens. Matter Phys.*, 2010, 1, 71
4. M. M. Waldrop, *Nature*, 2016, 530, 144

5. P. Wadley, B. Howells, J. Železný, C. Andrews, V. Hills, R. P. Campion, V. Novák, K. Olejník, F. Maccheronzi, S. S. Dhesi, S. Y. Martin, T. Wagner, J. Wunderlich, F. Freimuth, Y. Mokrousov, J. Kuneš, J. S. Chauhan, M. J. Grzybowski, A. W. Rushforth, K. W. Edmonds, B. L. Gallagher, and T. Jungwirth, *Science*, 2016, 351, 587
6. Z. Feng, H. Yan, and Z. Liu, *Adv. Electron. Mater.*, 2019, 5, 1800466
7. Z. Liu, Z. Feng, H. Yan, X. Wang, X. Zhou, P. Qin, H. Guo, R. Yu, and C. Jiang, *Adv. Electron. Mater.*, 2019, 5, 1900176
8. H. Yan, Z. Feng, P. Qin, X. Zhou, H. Guo, X. Wang, H. Chen, X. Zhang, H. Wu, C. Jiang, and Z. Liu, *Adv. Mater.*, 2020, 32, 1905603
9. T. Jungwirth, X. Marti, P. Wadley, and J. Wunderlich, *Nat. Nanotechnol.*, 2016, 11, 231
10. V. Baltz, A. Manchon, M. Tsoi, T. Moriyama, T. Ono, and Y. Tserkovnyak, *Rev. Mod. Phys.*, 2018, 90, 015005
11. J. Železný, H. Gao, K. Výborný, J. Zemen, J. Mašek, A. Manchon, J. Wunderlich, J. Sinova, and T. Jungwirth, *Phys. Rev. Lett.*, 2014, 113, 157201
12. P. Wadley, V. Novák, R. P. Campion, C. Rinaldi, X. Martí, H. Reichlová, J. Železný, J. Gazquez, M. A. Roldan, M. Varela, D. Khalyavin, S. Langridge, D. Kriegner, F. Máca, J. Mašek, R. Bertacco, V. Holý, A. W. Rushforth, K. W. Edmonds, B. L. Gallagher, C. T. Foxon, J. Wunderlich, and T. Jungwirth, *Nat. Commun.*, 2013, 4, 2322
13. V. M. T. S. Barthém, C. V. Colin, H. Mayaffre, M. H. Julien, and D. Givord, *Nat. Commun.*, 2013, 4, 2892
14. S. Y. Bodnar, L. Šmejkal, I. Turek, T. Jungwirth, O. Gomonay, J. Sinova, A. A. Sapozhnik, H. J. Elmers, M. Kläui, and M. Jourdan, *Nat. Commun.*, 2018, 9, 348
15. E. Krén, and G. Kádár, *Solid State Commun.*, 1970, 8, 1653
16. N. Yamada, H. Sakai, H. Mori, and T. Ohoyama, *Physica B+C*, 1988, 149, 311
17. J. Sticht, K. H. H. ck, and J. K. bler, *J. Phys.: Condens. Matter*, 1989, 1, 8155
18. E. Krén, G. Kádár, L. Pál, J. Sólyom, and P. Szabó, *Phys. Lett.*, 1966, 20, 331
19. E. Krén, G. Kádár, L. Pál, J. Sólyom, P. Szabó, and T. Tarnóczy, *Phys. Rev.*, 1968, 171, 574
20. I. Tomeno, H. N. Fuke, H. Iwasaki, M. Sahashi, and Y. Tsunoda, *J. Appl. Phys.*, 1999, 86, 3853
21. E. F. Bertaut, D. Fruchart, J. P. Bouchaud, and R. Fruchart, *Solid State Commun.*, 1968, 6, 251
22. D. Fruchart, and E. F. Bertaut, *J. Phys. Soc. Jpn.*, 1978, 44, 781
23. K. Shi, Y. Sun, J. Yan, S. Deng, L. Wang, H. Wu, P. Hu, H. Lu, M. I. Malik, Q. Huang, and C. Wang, *Adv. Mater.*, 2016, 28, 3761
24. N. Nagaosa, J. Sinova, S. Onoda, A. H. MacDonald, and N. P. Ong, *Rev. Mod. Phys.*, 2010, 82, 1539
25. H. Chen, Q. Niu, and A. H. MacDonald, *Phys. Rev. Lett.*, 2014, 112, 017205
26. J. Kübler, and C. Felser, *EPL*, 2014, 108, 67001
27. S. Nakatsuji, N. Kiyohara, and T. Higo, *Nature*, 2015, 527, 212
28. T. Nagamiya, S. Tomiyoshi, and Y. Yamaguchi, *Solid State Commun.*, 1982, 42, 385
29. T. Miyasato, N. Abe, T. Fujii, A. Asamitsu, S. Onoda, Y. Onose, N. Nagaosa, and Y. Tokura, *Phys. Rev. Lett.*, 2007, 99, 086602
30. N. Kiyohara, T. Tomita, and S. Nakatsuji, *Phys. Rev. Appl.*, 2016, 5, 064009
31. A. K. Nayak, J. E. Fischer, Y. Sun, B. Yan, J. Karel, A. C. Komarek, C. Shekhar, N. Kumar, W. Schnelle, J. Kübler, C. Felser, and S. S. P. Parkin, *Sci. Adv.*, 2016, 2, e1501870
32. Z. Q. Liu, H. Chen, J. M. Wang, J. H. Liu, K. Wang, Z. X. Feng, H. Yan, X. R. Wang, C. B. Jiang, J. M. D. Coey, and A. H. MacDonald, *Nat. Electron.*, 2018, 1, 172
33. D. Boldrin, I. Samathrakris, J. Zemen, A. Mihai, B. Zou, F. Johnson, B. D. Esser, D. W. McComb, P. K. Petrov, H. Zhang, and L. F. Cohen, *Phys. Rev. Mater.*, 2019, 3, 094409
34. G. Gurung, D.-F. Shao, T. R. Paudel, and E. Y. Tsymlal, *Phys. Rev. Mater.*, 2019, 3, 044409
35. V. T. N. Huyen, M.-T. Suzuki, K. Yamauchi, and T. Oguchi, *Phys. Rev. B*, 2019, 100, 094426
36. X. Zhou, J.-P. Hanke, W. Feng, F. Li, G.-Y. Guo, Y. Yao, S. Blügel, and Y. Mokrousov, *Phys. Rev. B*, 2019, 99, 104428
37. H. Iwaki, M. Kimata, T. Ikebuchi, Y. Kobayashi, K. Oda, Y. Shiota, T. Ono, and T. Moriyama, *Appl. Phys. Lett.*, 2020, 116, 022408
38. Y. You, H. Bai, X. Chen, Y. Zhou, X. Zhou, F. Pan, and C. Song, *Appl. Phys. Lett.*, 2020, 117, 222404
39. T. Higo, D. Qu, Y. Li, C. L. Chien, Y. Otani, and S. Nakatsuji, *Appl. Phys. Lett.*, 2018, 113, 202402
40. R. Miki, K. Zhao, T. Hajiri, P. Gegenwart, and H. Asano, *J. Appl. Phys.*, 2020, 127, 113907
41. J. M. Taylor, A. Markou, E. Lesne, P. K. Sivakumar, C. Luo, F. Radu, P. Werner, C. Felser, and S. S. P. Parkin, *Phys. Rev. B*, 2020, 101, 094404
42. G.-Y. Guo, and T.-C. Wang, *Phys. Rev. B*, 2017, 96, 224415
43. M. Ikhlas, T. Tomita, T. Koretsune, M.-T. Suzuki, D. Nishio-Hamane, R. Arita, Y. Otani, and S. Nakatsuji, *Nat. Phys.*, 2017, 13, 1085
44. X. Li, L. Xu, L. Ding, J. Wang, M. Shen, X. Lu, Z. Zhu, and K. Behnia, *Phys. Rev. Lett.*, 2017, 119, 056601
45. D. Hong, N. Anand, C. Liu, H. Liu, I. Arslan, J. E. Pearson, A. Bhattacharya, and J. S. Jiang, *Phys. Rev. Mater.*, 2020, 4, 094201
46. J. Železný, Y. Zhang, C. Felser, and B. Yan, *Phys. Rev. Lett.*, 2017, 119, 187204
47. J. Sinova, S. O. Valenzuela, J. Wunderlich, C. H. Back, and T. Jungwirth, *Rev. Mod. Phys.*, 2015, 87, 1213
48. G. Gurung, D.-F. Shao, and E. Y. Tsymlal, *Phys. Rev. Mater.*, 2021, 5, 124411
49. S. Ghosh, A. Manchon, and J. Železný, *Phys. Rev. Lett.*, 2022, 128, 097702
50. J. Dong, X. Li, G. Gurung, M. Zhu, P. Zhang, F. Zheng, E. Y. Tsymlal, and J. Zhang, *Phys. Rev. Lett.*, 2022, 128, 197201
51. M. Kimata, H. Chen, K. Kondou, S. Sugimoto, P. K. Muduli, M. Ikhlas, Y. Omori, T. Tomita, A. H. MacDonald, S. Nakatsuji, and Y. Otani, *Nature*, 2019, 565, 627
52. A. Mook, R. R. Neumann, A. Johansson, J. Henk, and I. Mertig, *Phys. Rev. Res.*, 2020, 2, 023065
53. J. Holanda, H. Saglam, V. Karakas, Z. Zang, Y. Li, R. Divan, Y. Liu, O. Ozatay, V. Novosad, J. E. Pearson, and A. Hoffmann, *Phys. Rev. Lett.*, 2020, 124, 087204
54. K. Kondou, H. Chen, T. Tomita, M. Ikhlas, T. Higo, A. H. MacDonald, S. Nakatsuji, and Y. Otani, *Nat. Commun.*, 2021, 12, 6491
55. X. Wang, Z. Feng, P. Qin, H. Yan, X. Zhou, H. Guo, Z. Leng, W. Chen, Q. Jia, Z. Hu, H. Wu, X. Zhang, C. Jiang, and Z. Liu, *Acta Mater.*, 2019, 181, 537
56. H. Guo, Z. Feng, H. Yan, J. Liu, J. Zhang, X. Zhou, P. Qin, J. Cai, Z. Zeng, X. Zhang, X. Wang, H. Chen, H. Wu, C. Jiang, and Z. Liu, *Adv. Mater.*, 2020, 32, 2002300
57. P. Qin, Z. Feng, X. Zhou, H. Guo, J. Wang, H. Yan, X. Wang, H. Chen, X. Zhang, H. Wu, Z. Zhu, and Z. Liu, *ACS Nano*, 2020, 14, 6242
58. S. Miwa, S. Iihama, T. Nomoto, T. Tomita, T. Higo, M. Ikhlas, S. Sakamoto, Y. Otani, S. Mizukami, R. Arita, and S. Nakatsuji, *Small Sci.*, 2021, 1, 2000062
59. Y. Zhang, Y. Sun, H. Yang, J. Železný, S. P. P. Parkin, C. Felser, and B. Yan, *Phys. Rev. B*, 2017, 95, 075128
60. Y. Zhang, J. Železný, Y. Sun, J. van den Brink, and B. Yan, *New J. Phys.*, 2018, 20, 073028
61. O. Busch, B. Göbel, and I. Mertig, *Phys. Rev. B*, 2021, 104, 184423
62. W. Zhang, W. Han, S.-H. Yang, Y. Sun, Y. Zhang, B. Yan, and S. S. P. Parkin, *Sci. Adv.*, 2016, 2, e1600759
63. P. K. Muduli, T. Higo, T. Nishikawa, D. Qu, H. Isshiki, K. Kondou,

- D. Nishio-Hamane, S. Nakatsuji, and Y. Otani, *Phys. Rev. B*, 2019, 99, 184425
64. B. B. Singh, K. Roy, J. A. Chelvane, and S. Bedanta, *Phys. Rev. B*, 2020, 102, 174444
 65. T. Yu, H. Wu, H. He, C. Guo, C. Fang, P. Zhang, K. L. Wong, S. Xu, X. Han, and K. L. Wang, *APL Mater.*, 2021, 9, 041111
 66. Y. Liu, Y. Liu, M. Chen, S. Srivastava, P. He, K. L. Teo, T. Phung, S.-H. Yang, and H. Yang, *Phys. Rev. Appl.*, 2019, 12, 064046
 67. T. Nan, C. X. Quintela, J. Irwin, G. Gurung, D. F. Shao, J. Gibbons, N. Campbell, K. Song, S. Y. Choi, L. Guo, R. D. Johnson, P. Manuel, R. V. Chopdekar, I. Hallsteinsen, T. Tybell, P. J. Ryan, J. W. Kim, Y. Choi, P. G. Radaelli, D. C. Ralph, E. Y. Tsymlal, M. S. Rzchowski, and C. B. Eom, *Nat. Commun.*, 2020, 11, 4671
 68. J. Zhou, X. Shu, Y. Liu, X. Wang, W. Lin, S. Chen, L. Liu, Q. Xie, T. Hong, P. Yang, B. Yan, X. Han, and J. Chen, *Phys. Rev. B*, 2020, 101, 184403
 69. H. Bai, X. F. Zhou, H. W. Zhang, W. W. Kong, L. Y. Liao, X. Y. Feng, X. Z. Chen, Y. F. You, Y. J. Zhou, L. Han, W. X. Zhu, F. Pan, X. L. Fan, and C. Song, *Phys. Rev. B*, 2021, 104, 104401
 70. Y. You, H. Bai, X. Feng, X. Fan, L. Han, X. Zhou, Y. Zhou, R. Zhang, T. Chen, F. Pan, and C. Song, *Nat. Commun.*, 2021, 12, 6524
 71. T. Higo, H. Man, D. B. Gopman, L. Wu, T. Koretsune, O. M. J. van 't Erve, Y. P. Kabanov, D. Rees, Y. Li, M.-T. Suzuki, S. Patankar, M. Ikhlās, C. L. Chien, R. Arita, R. D. Shull, J. Orenstein, and S. Nakatsuji, *Nat. Photonics*, 2018, 12, 73
 72. A. L. Balk, N. H. Sung, S. M. Thomas, P. F. S. Rosa, R. D. McDonald, J. D. Thompson, E. D. Bauer, F. Ronning, and S. A. Crooker, *Appl. Phys. Lett.*, 2019, 114, 032401
 73. M. Wu, H. Isshiki, T. Chen, T. Higo, S. Nakatsuji, and Y. Otani, *Appl. Phys. Lett.*, 2020, 116, 132408
 74. H. C. Zhao, H. Xia, Z. R. Zhao, T. Y. He, G. Ni, L. Y. Chen, and H. B. Zhao, *AIP Adv.*, 2021, 11, 055003
 75. T. Uchimura, J.-Y. Yoon, Y. Sato, Y. Takeuchi, S. Kanai, R. Takechi, K. Kishi, Y. Yamane, S. DuttaGupta, J. i. Ieda, H. Ohno, and S. Fukami, *Appl. Phys. Lett.*, 2022, 120, 172405
 76. S. Tomiyoshi, Y. Yamaguchi, and T. Nagamiya, *J. Magn. Magn. Mater.*, 1983, 31–34, 629
 77. H. Chen, T.-C. Wang, D. Xiao, G.-Y. Guo, Q. Niu, and A. H. MacDonald, *Phys. Rev. B*, 2020, 101, 104418
 78. H. Tsai, T. Higo, K. Kondou, T. Nomoto, A. Sakai, A. Kobayashi, T. Nakano, K. Yakushiji, R. Arita, S. Miwa, Y. Otani, and S. Nakatsuji, *Nature*, 2020, 580, 608
 79. X. Han, X. Wang, C. Wan, G. Yu, and X. Lv, *Appl. Phys. Lett.*, 2021, 118, 120502
 80. Y. Takeuchi, Y. Yamane, J.-Y. Yoon, R. Itoh, B. Jinnai, S. Kanai, J. i. Ieda, S. Fukami, and H. Ohno, *Nat. Mater.*, 2021, 20, 1364
 81. G. Q. Yan, S. Li, H. Lu, M. Huang, Y. Xiao, L. Wernert, J. A. Brock, E. E. Fullerton, H. Chen, H. Wang, and C. R. Du, *Adv. Mater.*, 2022, 34, 2200327
 82. T. Hajiri, S. Ishino, K. Matsuura, and H. Asano, *Appl. Phys. Lett.*, 2019, 115, 052403
 83. S. Arpacı, V. Lopez-Dominguez, J. Shi, L. Sánchez-Tejerina, F. Garesci, C. Wang, X. Yan, V. K. Sangwan, M. A. Grayson, M. C. Hersam, G. Finocchio, and P. Khalili Amiri, *Nat. Commun.*, 2021, 12, 3828
 84. T. Hajiri, K. Matsuura, K. Sonoda, E. Tanaka, K. Ueda, and H. Asano, *Phys. Rev. Appl.*, 2021, 16, 024003
 85. Z. Q. Liu, L. Li, Z. Gai, J. D. Clarkson, S. L. Hsu, A. T. Wong, L. S. Fan, M. W. Lin, C. M. Rouleau, T. Z. Ward, H. N. Lee, A. S. Sefat, H. M. Christen, and R. Ramesh, *Phys. Rev. Lett.*, 2016, 116, 097203
 86. H. Yan, Z. Feng, S. Shang, X. Wang, Z. Hu, J. Wang, Z. Zhu, H. Wang, Z. Chen, H. Hua, W. Lu, J. Wang, P. Qin, H. Guo, X. Zhou, Z. Leng, Z. Liu, C. Jiang, M. Coey, and Z. Liu, *Nat. Nanotechnol.*, 2019, 14, 131
 87. Z. Feng, H. Yan, X. Wang, H. Guo, P. Qin, X. Zhou, Z. Chen, H. Wang, Z. Jiao, Z. Leng, Z. Hu, X. Zhang, H. Wu, H. Chen, J. Wang, T. Zhang, C. Jiang, and Z. Liu, *Adv. Electron. Mater.*, 2020, 6, 1901084
 88. Z. Feng, P. Qin, Y. Yang, H. Yan, H. Guo, X. Wang, X. Zhou, Y. Han, J. Yi, D. Qi, X. Yu, M. B. H. Breese, X. Zhang, H. Wu, H. Chen, H. Xiang, C. Jiang, and Z. Liu, *Acta Mater.*, 2021, 204, 116516
 89. Z.-P. Zhao, Q. Guo, F.-H. Chen, K.-W. Zhang, and Y. Jiang, *Rare Metals*, 2021, 40, 2862
 90. C. Singh, V. Singh, G. Pradhan, V. Srihari, H. K. Poswal, R. Nath, A. K. Nandy, and A. K. Nayak, *Phys. Rev. Res.*, 2020, 2, 043366
 91. D. Boldrin, F. Johnson, R. Thompson, A. P. Mihai, B. Zou, J. Zemen, J. Griffiths, P. Gubeljak, K. L. Ormandy, P. Manuel, D. D. Khalyavin, B. Ouladdiaf, N. Qureshi, P. Petrov, W. Branford, and L. F. Cohen, *Adv. Funct. Mater.*, 2019, 29, 1902502
 92. F. Johnson, D. Boldrin, J. Zemen, D. Pesquera, J. Kim, X. Moya, H. Zhang, H. K. Singh, I. Samathrakris, and L. F. Cohen, *Appl. Phys. Lett.*, 2021, 119, 222401
 93. D. Boldrin, A. P. Mihai, B. Zou, J. Zemen, R. Thompson, E. Ware, B. V. Neamtu, L. Ghivelder, B. Esser, D. W. McComb, P. Petrov, and L. F. Cohen, *ACS Appl. Mater. Interfaces*, 2018, 10, 18863
 94. A. Kirilyuk, A. V. Kimel, and T. Rasing, *Rev. Mod. Phys.*, 2010, 82, 2731
 95. E. Beaurepaire, J. C. Merle, A. Daunois, and J. Y. Bigot, *Phys. Rev. Lett.*, 1996, 76, 4250
 96. A. V. Kimel, A. Kirilyuk, A. Tsvetkov, R. V. Pisarev, and T. Rasing, *Nature*, 2004, 429, 850
 97. A. R. Khorsand, M. Savoini, A. Kirilyuk, A. V. Kimel, A. Tsukamoto, A. Itoh, and T. Rasing, *Phys. Rev. Lett.*, 2012, 108, 127205
 98. S. Mangin, M. Gottwald, C. H. Lambert, D. Steil, V. Uhlir, L. Pang, M. Hehn, S. Alebrand, M. Cinchetti, G. Malinowski, Y. Fainman, M. Aeschlimann, and E. E. Fullerton, *Nat. Mater.*, 2014, 13, 286
 99. S. Manz, M. Matsubara, T. Lottermoser, J. Büchi, A. Iyama, T. Kimura, D. Meier, and M. Fiebig, *Nat. Photonics*, 2016, 10, 653
 100. K. Olejník, T. Seifert, Z. Kašpar, V. Novák, P. Wadley, R. P. Campion, M. Baumgartner, P. Gambardella, P. Němec, J. Wunderlich, J. Sinova, P. Kužel, M. Müller, T. Kampfrath, and T. Jungwirth, *Sci. Adv.*, 2018, 4, eaar3566
 101. C. Banerjee, N. Teichert, K. E. Siewierska, Z. Gercsi, G. Y. P. Atcheson, P. Stamenov, K. Rode, J. M. D. Coey, and J. Besbas, *Nat. Commun.*, 2020, 11, 4444
 102. Z. Hu, J. Besbas, R. Smith, N. Teichert, G. Atcheson, K. Rode, P. Stamenov, and J. M. D. Coey, *Appl. Phys. Lett.*, 2022, 120, 112401
 103. C. D. Stanciu, F. Hansteen, A. V. Kimel, A. Kirilyuk, A. Tsukamoto, A. Itoh, and T. Rasing, *Phys. Rev. Lett.*, 2007, 99, 047601
 104. T. A. Ostler, J. Barker, R. F. L. Evans, R. W. Chantrell, U. Atxitia, O. Chubykalo-Fesenko, S. El Moussaoui, L. Le Guyader, E. Mengotti, L. J. Heyderman, F. Nolting, A. Tsukamoto, A. Itoh, D. Afanasiev, B. A. Ivanov, A. M. Kalashnikova, K. Vahaplar, J. Mentink, A. Kirilyuk, T. Rasing, and A. V. Kimel, *Nat. Commun.*, 2012, 3, 666
 105. C.-H. Lambert, S. Mangin, B. S. D. C. S. Varaprasad, Y. K. Takahashi, M. Hehn, M. Cinchetti, G. Malinowski, K. Hono, Y. Fainman, M. Aeschlimann, and E. E. Fullerton, *Science*, 2014, 345, 1337
 106. Y. Yang, R. B. Wilson, J. Gorchon, C.-H. Lambert, S. Salahuddin, and J. Bokor, *Sci. Adv.*, 2017, 3, e1603117
 107. H. Reichlova, T. Janda, J. Godinho, A. Markou, D. Kriegner, R. Schlitz, J. Zelezny, Z. Soban, M. Bejarano, H. Schultheiss, P. Nemecek, T. Jungwirth, C. Felser, J. Wunderlich, and S. T. B. Goennenwein, *Nat. Commun.*, 2019, 10, 5459
 108. H. Tsai, T. Higo, K. Kondou, S. Sakamoto, A. Kobayashi, T. Matsuo, S. Miwa, Y. Otani, and S. Nakatsuji, *Small Sci.*, 2021, 1, 2000025
 109. M. Ikhlās, S. Dasgupta, F. Theuss, T. Higo, Shunichiro Kittaka, B. J. Ramshaw, O. Tchernyshyov, C. W. Hicks, and S. Nakatsuji, 2022, *arXiv*: 2206.00793.
 110. R. D. d. Reis, M. Ghorbani Zavareh, M. O. Ajeesh, L. O. Kutelak, A.

- S. Sukhanov, S. Singh, J. Noky, Y. Sun, J. E. Fischer, K. Manna, C. Felser, and M. Nicklas, *Phys. Rev. Mater.*, 2020, 4, 051401
111. P. Qin, H. Yan, B. Fan, Z. Feng, X. Zhou, X. Wang, H. Chen, Z. Meng, W. Duan, P. Tang, and Z. Liu, *Adv. Mater.*, 2022, 34, 2200487
112. X. Marti, I. Fina, C. Frontera, J. Liu, P. Wadley, Q. He, R. J. Paull, J. D. Clarkson, J. Kudrnovský, I. Turek, J. Kuneš, D. Yi, J. H. Chu, C. T. Nelson, L. You, E. Arenholz, S. Salahuddin, J. Fontcuberta, T. Jungwirth, and R. Ramesh, *Nat. Mater.*, 2014, 13, 367
113. S. S. P. Parkin, C. Kaiser, A. Panchula, P. M. Rice, B. Hughes, M. Samant, and S.-H. Yang, *Nat. Mater.*, 2004, 3, 862
114. X. Zhou, B. Song, X. Chen, Y. You, S. Ruan, H. Bai, W. Zhang, G. Ma, J. Yao, F. Pan, Z. Jin, and C. Song, *Appl. Phys. Lett.*, 2019, 115, 182402
115. C. Li, B. Fang, L. Zhang, Q. Chen, X. Xie, N. Xu, Z. Zeng, Z. Wang, L. Fang, and T. Jiang, *Phys. Rev. Appl.*, 2021, 16, 024058
116. T. Matsuda, N. Kanda, T. Higo, N. P. Armitage, S. Nakatsuji, and R. Matsunaga, *Nat. Commun.*, 2020, 11, 909
117. A. Shukla, and S. Rakheja, *Phys. Rev. Appl.*, 2022, 17, 034037
118. P.-X. Qin, H. Yan, X.-N. Wang, Z.-X. Feng, H.-X. Guo, X.-R. Zhou, H.-J. Wu, X. Zhang, Z.-G.-G. Leng, H.-Y. Chen, and Z.-Q. Liu, *Rare Metals*, 2020, 39, 95
119. T. Higo, K. Kondou, T. Nomoto, M. Shiga, S. Sakamoto, X. Chen, D. Nishio-Hamane, R. Arita, Y. Otani, S. Miwa, and S. Nakatsuji, *Nature*, 2022, 607, 474
120. S. Dasgupta, 2022, *arXiv*: 2206.02219.
121. S. Dasgupta, and O. A. Tretiakov, 2022, *arXiv*: 2202.06882.



©2022 The Authors. *Materials Lab* is published by Lab Academic Press. This is an open access article under the terms of the Creative Commons Attribution License, which permits use, distribution and reproduction in any medium, provided the original work is properly cited.

Biography



Zhiqi Liu obtained his B.S. degree from Lanzhou University and Ph.D. degree from National University of Singapore. Afterwards, he performed postdoc research at Oak Ridge National Laboratory, University of California, Berkeley, and Los Alamos National Laboratory. He is now a faculty professor at School of Materials Science and Engineering of Beihang University and the director of the Functional Thin Film Lab there. His research interests include magnetic thin films, strongly correlated oxide electronics, multiferroic heterostructures, and topological electron systems. He has published more than 70 peer-reviewed articles in materials science and physics journals including *Nature*, *Nature Nanotechnology*, *Nature Electronics*, *Advanced Materials*, and *Physical Review Letters*.